

Exteriors



STANDARD GRAPHICS



DAYDREAMER EDITION II PARTIAL PAINT



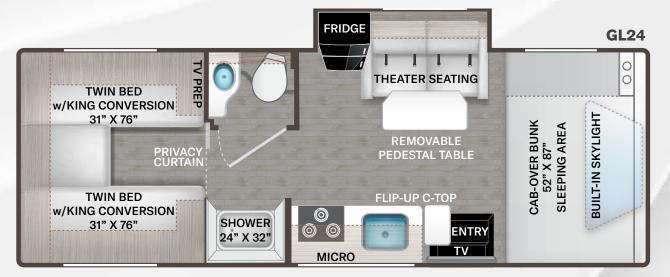
MIDNIGHT EDITION II PARTIAL PAINT

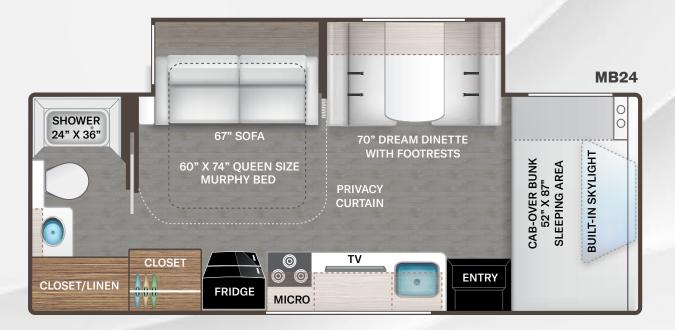


Use your phone's camera to find out more information.
Just scan the code!



Floor Plans





Interiors
Standard Cabinetry





Optional Cali Collection





Sprinter Featured Highlights

CONSTRUCTION & EXTERIOR

- · Mercedes-Benz® Sprinter Chassis
- · Mercedes-Benz® Safety Package: Active Braking Assist, Attention Assist, Active Lane Keeping Assist, Wet Wiper System & Distance Regulator Distronic Plus
- · Electric Stabilizing System
- · Fiberglass Front Cap with Skylight & Power Shade
- · One-Piece Upper Rear Cap
- · Slick Fiberglass Exterior with Graphics Package
- Premium One-piece Crossflex™ Roof
- · Welded Tubular Aluminum Roof & Sidewall Cage Construction
- Lighted Rotocast Storage Compartments
- Flush Mount Radius Compartment Doors
- Electric Entry Step with Accent Light Under Step on Separate Switch
- · Entry Door with Deadbolt Lock
- · Exterior Grab Handle
- · Power Patio Awning with Integrated LED Lighting
- · Slide out Room Topper Awning
- · Black Framed Windows
- · 5,000 Pound Trailer Hitch

CONSTRUCTION & EXTERIOR OPTION

Partial Paint with Graphics Package & Black Wheels

AUTOMOTIVE & COCKPIT

- · Mercedes-Benz® Multimedia Dash Radio with Bluetooth®, Navigation & SiriusXM®
- · Rearview Mirror with Back-up System
- · Deluxe Heated/Remote Exterior Mirror
- · Power Window and Door Locks
- · Cruise Control
- · Map Light
- · Power Adjustable/Heated Swivel Captain's Chairs with Skirts & Two (2) Filler Cushions
- · Driver & Passenger Air Bags
- · Keyless Entry System
- · Stainless Steel Wheel Liners
- · Valve Stem Extensions on All Wheels

- Windshield Privacy Curtain
- LED Taillights

INTERIOR

- · 84" Interior Ceiling Height
- · Hard Vinvl Ceiling
- · Ceiling Ducted Air Conditioning System
- · Rubber Tread Entry Steps with Step Well Light
- · Residential Vinyl Flooring
- Cab-Over Sleeping Area with Cup Holders, and Telescoping Bunk Ladder
- · Leatherette Dream Dinette Booth (MB24)
- Single Child Safety Tether in Dinette (MB24)
- · Leatherette Sofa with Queen Size Murphy Bed Conversion (MB24)
- Leatherette Theater Seating with Footrests (GL24)
- · Weathered Cherry Cabinetry with Flat Panel Upper Cabinet Doors and Nickel Finish Hardware
- LED Lighting
- Premium Window Privacy Roller Shades
- · Full Extension Soft Close Metal Ball-Bearing Drawer Guides
- · Wireless Phone Charger with USB Plug on Dinette Table Top (MB24)
- · Wall Cubby with Securing Net & USB Charging Port

INTERIOR OPTIONS

- · Cali Collection Interior Décor and Two-Toned Cabinet Package with Black Nickel Kitchen Faucet and Hardware
- · Cab-Over Bunk Safety Child Net

KITCHEN

- 12-volt Refrigerator with Auto Generator Start
- · Recessed 3-Burner Gas Cooktop with Glass Cover
- · Range Hood with Task Light Above Cooktop
- · Convection Microwave Oven with Air Fryer
- Solid Surface Kitchen Countertop with Under-Mounted Sink & Stainless Steel Sink Cover
- · Kitchen Countertop LED Accent Lighting
- · Pop-Up Countertop Outlet & Charging Center for Electronics (MB24)

- · Kitchen Waste Basket
- · 12-volt Ceiling Vent in Kitchen with Under Cabinet

BEDROOM & BATHROOM

- · Queen Size Murphy Bed (MB24)
- Headboard, Bedspread & Pillow Shams (MB24)
- · Headboard & Pillow Shams (GL24)
- · Bedroom 12V Outlet for CPAP Machine
- · Bedroom USB Power Charging Center for
- · 12-volt Attic Fan with Cover in Bedroom
- Pressed Laminate Countertops
- · Shower with Curved Anti-Microbial Shower Curtain
- · Skylight in Shower
- · Robe/Towel Hooks in Bathroom
- · Power Bath Vent with Wall Switch
- · Foot Flush Toilet
- · Stainless Steel Bathroom Sink

ENTERTAINMENT

- 32" SMART TV on Swivel Over Entry Door (GL24)
- 32" SMART TV in Living Area on Swing Out (MB24)
- · Satellite Mounting Backer in Roof
- Winegard® ConnecT™ 2.0 WiFi / 4G / TV Antenna
- Bedroom TV Prep (GL24)

ELECTRICAL & PLUMBING

- · 4.0 kw LP Generator
- · 30-amp Shoreline Power Cord
- Automatic Transfer Switch with Power Protection
- · Automatic Shoreline-to-Generator Transfer Switch
- · Systems Control Center
- · 12-volt Auxiliary House Battery
- 100-watt Solar Charging System with Solar Panel and Controller
- Battery Disconnect Switch
- · Single, High-Output, Roof Air Conditioner
- · Tankless Water Heater
- · Black Tank Flush System
- · Holding Tanks with Heat Pads

- · Sewer Hose Storage Area
- · 360 Siphon® RV Holding Tank Vent Cap
- 1" Fresh Water Tank Drain
- · Outside Shower
- Exterior LP Connection

ELECTRICAL & PLUMBING OPTION

· Onan 3200 Diesel Generator with AGM House Battery (Not Available with Lithium House Battery)'

*Not Available on Canadian Units



P.O. Box 1486, Elkhart, IN 46515 Sales Department: 800.860.5658















Use your phone's camera to find out more information. Just scan the code!

Specifications

	GL24	MB24
Chassis	Mercedes-Benz® Sprinter	Mercedes-Benz® Sprinter
Gross Vehicle (GVWR)	12,125 US / 11, 030 CAN	12,125 US / 11, 030 CAN
Gross Combined (GCWR)	15,250	15,250
Wheel Base	170.3"	170.3"
Exterior Length (w/o ladder)	25'-10"	25'-10"
Exterior Height (w/AC)	11'-8"	11'-8"
Exterior Width (w/o mirrors)	90"	90"
Interior Height (living area)	84"	84"
Awning Size	16'-6"	14'
Fuel (gal)	24.5	24.5
LPG (lbs)	40.9	40.9
Fresh/Waste/Gray Water (gal)	30 / 30 / 37	30 / 38 / 38
Water Heater (gal)	Tankless	Tankless
Furnace (BTUs)	20,000	20,000
Exterior Storage Capacity (cu. ft.)	78.2	49
Hitch Rating (lbs.)	5,000	5,000

For a complete listing of specifications and available features, visit: thormotorcoach.com/quantum-sprinter

IMPORTANT-PLEASE READ: This brochure reflects product design, fabrication, material, components and specifications at the date of printing, which date is disclosed below. Please visit us online at ThorMotorCoach.com or consult with your selling dealership for the latest in standards, options, specification and technical information. Photographs in the brochure may depict optional equipment or may only be available in certain floor plans. Components, appliances and the chassis may have been manufactured in a calendar year before the vehicle's designated model year. All capacities are approximate. The actual length of the vehicle may differ from that indicated in the brochure due to variances in the manufacturing processes and/or installed components. All dry weights are based on standard model features and do not include optional features or equipment. Component part and appliance manufacturers issue limited warranties covering portions of the vehicle not covered under the limited warranty we issue. Copyright Thor Motor Coach, Inc. © MY 07/02/2024



